

CBRE Retail Index H1 2021

SPAIN & PORTUGAL JUNE 2021



SPAIN Retail Index

CBRE RETAIL INDEX - SPAIN H1 2021



Sales have grown in June at a remarkable pace, considering that in June 2020 most shopping centres across Spain have already re-opened. Even though, sales are still 25% below 2019 figures.

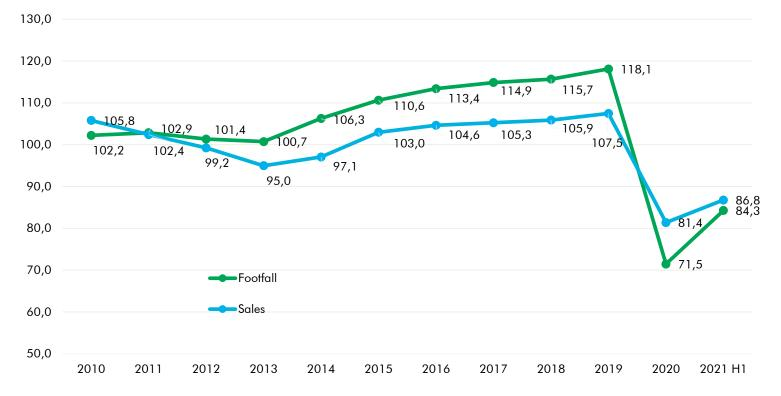
Footfall YTD showing strong recovery from 2020, +18%, but still 33.9% below 2019 level.

Occupancy remains stable grows from 92.9% in May to 93.1% in June.

Source: CBRE portfolio under management 35assets/1.6mn sq m GLA

CBRE RETAIL INDEX - SPAIN H1 2021- YTD

SHOPPING CENTRES' FOOTFALL & SALES INDEX Base 100- 2009

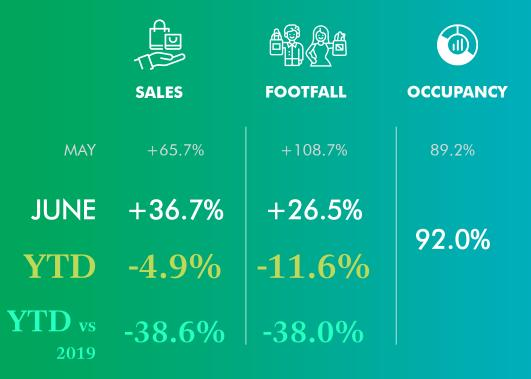


Source: CBRE portfolio under management 35assets/1.6mn sq m GLA



PORTUGAL Retail Index

CBRE RETAIL INDEX - PORTUGAL H1 2021



Sales have grown in June at a remarkable pace, considering that in June 2020 most shopping centres across Portugal have already re-opened. Even though, sales are still 5% and 39% below 2020 and 2019 figures.

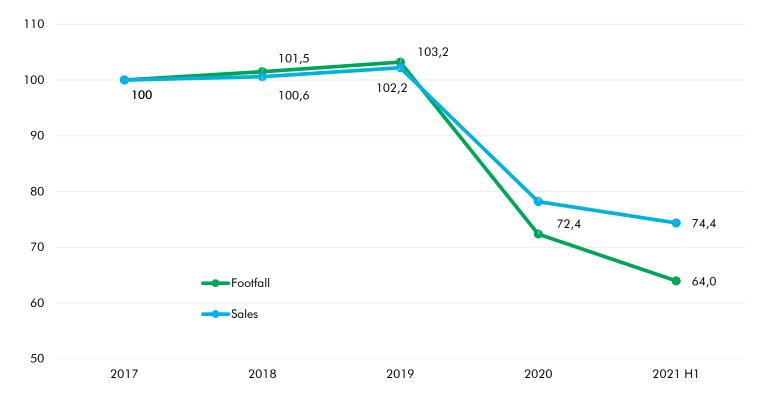
Footfall YTD showing still 12% below 2020 and 38% below 2019.

Occupancy grows from 89.2% in May to 92.0% in June.

Source: CBRE portfolio under management 13 assets / 396,318 sqm under management

CBRE RETAIL INDEX - PORTUGAL H1 2021- YTD

SHOPPING CENTRES' FOOTFALL & SALES INDEX Base 100- 2017



Source: CBRE portfolio under management 13 assets / 396,318 sqm under management

